Exclusive BackSmart features

help you focus on what matters most.

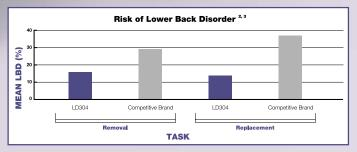


a Adjustable Footrests and Calf Supports The LD304's length-adjustable footrests and calf supports offer nearly infinite positioning for customized comfort and slide into place with an easy-squeeze handle.

- **b** Lock-Rite Foot Section Stryker's removable Lock-Rite foot section is simple, safe and exceptionally easy to handle. Our exclusive Lock-Rite design features visual confirmation that it is securely locked into place.
- **Optional Skoocher System** Stryker's patented powered Skoocher system moves mom closer to the perineal edge, reducing caregiver strain and providing proper back support for mom.
- **d** Electric Trendelenburg The LD304 is easily configured into the Trendelenburg position without strenuous lifting, bending or assistance through electric, one-touch adjustment.




Lock-Rite Foot Section



d

Stryker's patented Lock-Rite foot section reduces the risk of lower back disorder by up to 63 percent.



Stryker's exclusive Lock-Rite foot section provides visual confirmation that it is properly secured, virtually eliminating locking errors.

REFERENCE

- using the Foot Section of Birthing Beds of Different Designs," in Proceedings of the 10th Annual International Conference on Industrial Engineering Theory, Applications, and Practice, December 4, 2005.

The information presented in this brochure is intended to demonstrate a Stryker product. Always refer to the package insert, product label and/or user instructions before using any Stryker product. Products may not be available in all markets. Product availability is subject to the regulatory or medical practices that govern individual markets. Please contact your Stryker Account Manager if you have questions about the availability of Stryker products in your area.

Products referenced with ™ designation are trademarks of Stryker. Products referenced with ® designation are registered trademarks of Stryker.

LLB-456-01A PC/PS-5M-1007, 07-SMD-1743 Mkt Lit-206-100107 Rev A

Copyright © 2007 Stryker Printed in USA

stryker

Joint Replacements

Trauma, Extremities & Deformities

Craniomaxillofacial

Spine

Biologics

Surgical Products

Neuro & ENT

Interventional Pain

Navigation

Endoscopy

Communications

Imaging

Patient Handling Equipment

EMS Equipment

3800 E. Centre Ave. Portage, MI 49002 USA t: 269 329 2100 f: 269 329 2311 toll free: 800 787 9537

www.stryker.com

The BackSmart[™] Solution for Positioning Mom

stryker

LD304 **Birthing Bed**



The Stryker LD304 birthing bed allows you to position the bed to mom. Now that's BackSmart.™

Today's labor and delivery needs have grown more challenging.

With increasing patient weights, routine epidurals, older moms and various birthing options, come more complex labor and delivery needs. The result?

Greater physical demands on you. At the same time, moms are more informed than ever before and expect the best possible birthing experience with superior safety, comfort and ontro

Stryker's BackSmart design of Stryker solution. With nearly infinity positioning capabilities for assisting mon throughout labor and deliver (\$..., 'ker's LD304 drar *l*atically reduces or eliminates and that strain your back. New Mat's BackSmart.

Our exclusive, length-adjustable footrests and calf supports, Lock-Rite® foot section, patented Skoocher®, and electric Trendelenburg help get mom comfortable and enhance caregiving while, at the same time, protecting your back. Combined with Stryker's bestin-class clinical capabilities, the LD304 frees you to focus on what matters most — helping bring healthy little ones into the world.



Key BackSmart Feature Length-adjustable calf supports

Key BackSmart Feature Lock-Rite foot section

Key BackSmart Feature Patented Skoocher

Healthcare workers are **4.5 times** more likely to sustain back injuries due to overexertion than any other type of worker.¹

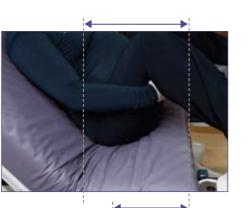
Five-Inch Thick Foam Mattress stages of labor and delivery.

One-touch electric Trendelenburg





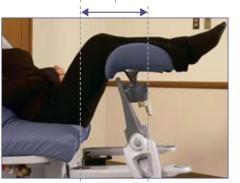
The LD304's ultra-comfort five-inch memory foam mattress, with integrated egg crate topper, supports mom throughout the varying





Skoocher System Skoocher is a powered system that shifts the perineal edge of the LD304 toward the caregiver with the touch of a button.





Length-adjustable Footrests and Calf Supports

The LD304 offers fast, easy repositioning of the footrests and calf supports. With the easysqueeze handle, the supports can be positioned for optimum comfort for patients of virtually any size and leg length.

Women's Services by Stryker



Maternity Suite Furnishings Create a comfortable, home-like environment for mom and baby with Stryker's functional maternity suite. Available in custom colors and styles, our dual-duty pieces allow you to create a distinct look and feel that best suits your facility and fully supports clinical functions at the same time.



Cub[®] Pediatric Crib The Stryker Cub Pediatric Crib offers unsurpassed safety for your smallest of patients with special safeguards like low-impact siderails with thinner, wider slats and an optional protective top.



Post Partum Care Ideally suited for post-partum care, Stryker's med/surg beds offer many customizable features that make them appropriate for recovering moms. Combined with Stryker's versatile room furnishings, you can easily create a healing, home-like environment for mom and her family.



Trio[®] Mobile Platform Equipped for pre-op through post-op, Stryker's versatile Trio Mobile Platform eliminates transfers, making patients more comfortable, while increasing efficiencies and reducing physical strain on you.



M-Series Stretcher Stryker's M-Series Stretcher's BackSmart design features keep you moving quickly, safely and with significantly less physical strain to improve caregiving and protect your back.



Gynnie® OB/GYN Stretcher The multipurpose Gynnie OB/GYN stretcher is perfect for triage and observation. Its versatile design delivers the trademark durability of a Stryker stretcher with integrated OB/GYN features.